Administrivia

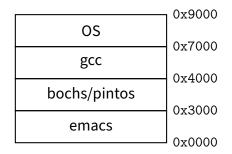
- Lab 1 due Friday 12pm (noon)
- We give will give short extensions to groups that run into trouble. But email us:
 - How much is done and left?
 - How much longer do you need?
- Attend section Friday at 1pm to learn about lab 2

Virtual memory

- Came out of work in late 1960s by Peter Denning (lower right)
 - Established working set model
 - Led directly to virtual memory



Want processes to co-exist



• Consider multiprogramming on physical memory

- What happens if pintos needs to expand?
- If emacs needs more memory than is on the machine?
- If pintos has an error and writes to address 0x7100?
- When does gcc have to know it will run at 0x4000?
- What if emacs isn't using its memory?

Issues in sharing physical memory

• Protection

- A bug in one process can corrupt memory in another
- Must somehow prevent process A from trashing B's memory
- Also prevent A from even observing B's memory (ssh-agent)

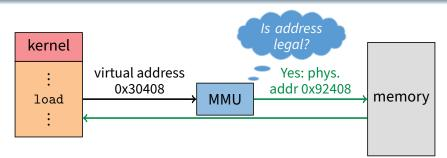
Transparency

- A process shouldn't require particular physical memory bits
- Yet processes often require large amounts of contiguous memory (for stack, large data structures, etc.)

Resource exhaustion

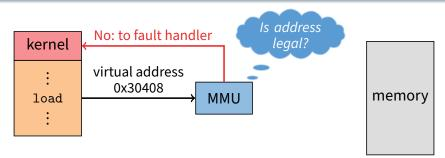
- Programmers typically assume machine has "enough" memory
- Sum of sizes of all processes often greater than physical memory

Virtual memory goals



- Give each program its own virtual address space
 - At runtime, Memory-Management Unit relocates each load/store
 - Application doesn't see physical memory addresses
- Also enforce protection
 - Prevent one app from messing with another's memory
- And allow programs to see more memory than exists
 - Somehow relocate some memory accesses to disk

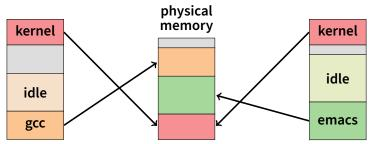
Virtual memory goals



- Give each program its own virtual address space
 - At runtime, Memory-Management Unit relocates each load/store
 - Application doesn't see physical memory addresses
- Also enforce protection
 - Prevent one app from messing with another's memory
- And allow programs to see more memory than exists
 - Somehow relocate some memory accesses to disk

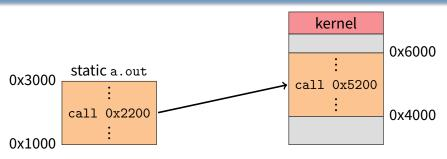
Virtual memory advantages

- Can re-locate program while running
 - Run partially in memory, partially on disk
- Most of a process's memory may be idle (80/20 rule).




- Write idle parts to disk until needed
- Let other processes use memory of idle part
- Like CPU virtualization: when process not using CPU, switch (Not using a memory region? switch it to another process)
- Challenge: VM = extra layer, could be slow

Idea 1: load-time linking



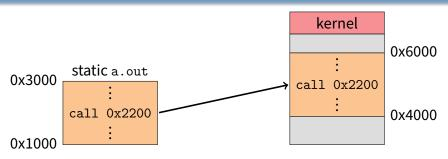
- Linker patches addresses of symbols like printf
- Idea: link when process executed, not at compile time
 - Determine where process will reside in memory
 - Adjust all references within program (using addition)
- Problems?

Idea 1: load-time linking



- Linker patches addresses of symbols like printf
- Idea: link when process executed, not at compile time
 - Determine where process will reside in memory
 - Adjust all references within program (using addition)
- Problems?
 - How to enforce protection?
 - How to move once already in memory? (consider data pointers)
 - What if no contiguous free region fits program?

Idea 2: base + bound register

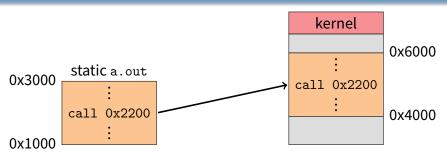


Two special privileged registers: base and bound

• On each load/store/jump:

- Physical address = virtual address + base
- Check 0 ≤ virtual address < bound, else trap to kernel
- How to move process in memory?
- What happens on context switch?

Idea 2: base + bound register

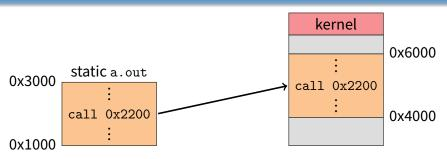


Two special privileged registers: base and bound

• On each load/store/jump:

- Physical address = virtual address + base
- Check 0 ≤ virtual address < bound, else trap to kernel
- How to move process in memory?
 - Change base register
- What happens on context switch?

Idea 2: base + bound register



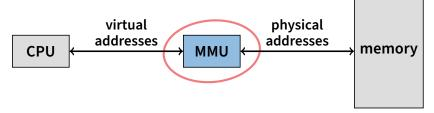
Two special privileged registers: base and bound

• On each load/store/jump:

- Physical address = virtual address + base
- Check 0 ≤ virtual address < bound, else trap to kernel
- How to move process in memory?
 - Change base register
- What happens on context switch?
 - OS must re-load base and bound register

Definitions

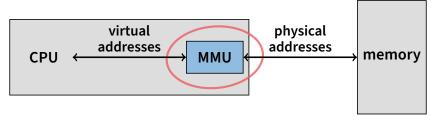
- Programs load/store to virtual addresses
- Actual memory uses physical addresses
- VM Hardware is Memory Management Unit (MMU)



- Usually part of CPU
- Configured through privileged instructions (e.g., load bound reg)
- Translates from virtual to physical addresses
- Gives per-process view of memory called address space

Definitions

- Programs load/store to virtual addresses
- Actual memory uses physical addresses
- VM Hardware is Memory Management Unit (MMU)



- Usually part of CPU
- Configured through privileged instructions (e.g., load bound reg)
- Translates from virtual to physical addresses
- Gives per-process view of memory called address space

Base+bound trade-offs

Advantages

- Cheap in terms of hardware: only two registers
- Cheap in terms of cycles: do add and compare in parallel
- Examples: Cray-1 used this scheme

Disadvantages

Base+bound trade-offs

Advantages

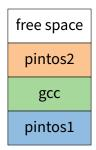
- Cheap in terms of hardware: only two registers
- Cheap in terms of cycles: do add and compare in parallel
- Examples: Cray-1 used this scheme

Disadvantages

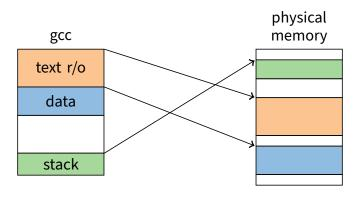
- Growing a process is expensive or impossible
- No way to share code or data (E.g., two copies of bochs, both running pintos)

One solution: Multiple segments

- E.g., separate code, stack, data segments
- Possibly multiple data segments



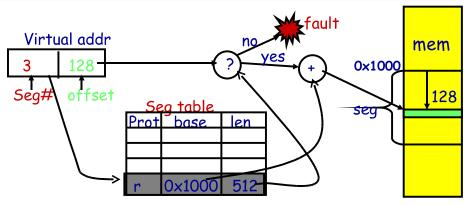
Segmentation



Let processes have many base/bound regs

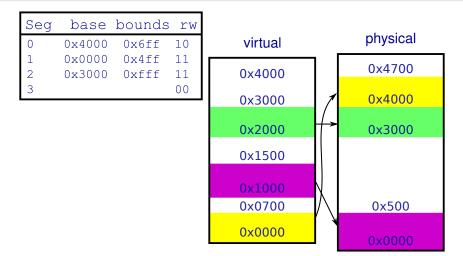
- Address space built from many segments
- Can share/protect memory at segment granularity
- Must specify segment as part of virtual address

Segmentation mechanics



- Each process has a segment table
- Each VA indicates a segment and offset:
 - Top bits of addr select segment, low bits select offset (PDP-10)
 - Or segment selected by instruction or operand (means you need wider "far" pointers to specify segment)

Segmentation example



- 2-bit segment number (1st digit), 12 bit offset (last 3)
 - Where is 0x0240? 0x1108? 0x265c? 0x3002? 0x1600?

Segmentation trade-offs

Advantages

- Multiple segments per process
- Allows sharing! (how?)
- Don't need entire process in memory

Disadvantages

- Requires translation hardware, which could limit performance

gcc'

where?

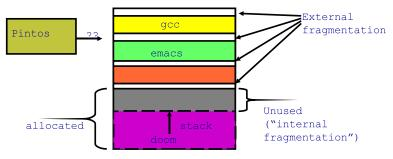
- Segments not completely transparent to program (e.g., default segment faster or uses shorter instruction)
- n byte segment needs n contiguous bytes of physical memory
- Makes *fragmentation* a real problem.

qcc

emacs'

Fragmentation

- Fragmentation \implies Inability to use free memory
- Over time:
 - Variable-sized pieces = many small holes (external fragmentation)
 - Fixed-sized pieces = no external holes, but force internal waste (internal fragmentation)



Alternatives to hardware MMU

Language-level protection (JavaScript)

- Single address space for different modules
- Language enforces isolation
- Singularity OS does this with C# [Hunt]

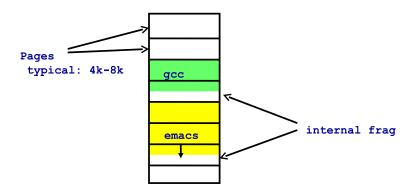
Software fault isolation

- Instrument compiler output
- Checks before every store operation prevents modules from trashing each other
- Google's now deprecated Native Client does this for x86 [Yee]
- Easier to do for virtual architecture, e.g., Wasm

Paging

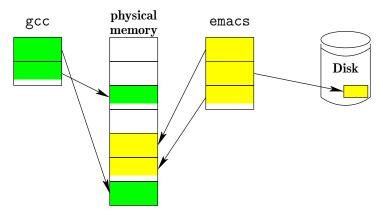
- Divide memory up into small, equal-size pages
- Map virtual pages to physical pages
 - Each process has separate mapping
- Allow OS to gain control on certain operations
 - Read-only pages trap to OS on write
 - Invalid pages trap to OS on read or write
 - OS can change mapping and resume application
- Other features sometimes found:
 - Hardware can set "accessed" and "dirty" bits
 - Control page execute permission separately from read/write
 - Control caching or memory consistency of page

Paging trade-offs



- Eliminates external fragmentation
- Simplifies allocation, free, and backing storage (swap)
- Average internal fragmentation of .5 pages per "segment"

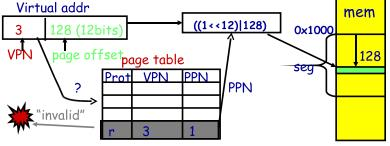
Simplified allocation



- Allocate any physical page to any process
- Can store idle virtual pages on disk

Paging data structures

- Pages are fixed size, e.g., 4 KiB
 - Least significant 12 (log₂ 4 Ki) bits of address are *page offset*
 - Most significant bits are page number
- Each process has a page table
 - Maps virtual page numbers (VPNs) to physical page numbers (PPNs)
 - Also includes bits for protection, validity, etc.
- On memory access: Translate VPN to PPN, then add offset



Example: Paging on PDP-11

• 64 KiB virtual memory, 8 KiB pages

- Separate address space for instructions & data
- I.e., can't read your own instructions with a load

• Entire page table stored in registers

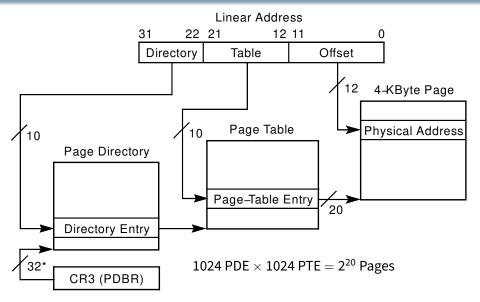
- 8 Instruction page translation registers
- 8 Data page translations

• Swap 16 machine registers on each context switch

x86 Paging

- Paging enabled by bits in a control register (%cr0)
 - Only privileged OS code can manipulate control registers
- Normally 4 KiB pages
- %cr3: points to physical address of 4 KiB page directory
 - See pagedir_activate in Pintos
- Page directory: 1024 PDEs (page directory entries)
 - Each contains physical address of a page table
- Page table: 1024 PTEs (page table entries)
 - Each contains physical address of virtual 4K page
 - Page table covers 4 MiB of Virtual mem
- See old intel manual for simplest explanation
 - Also volume 2 of AMD64 Architecture docs
 - Also volume 3A of latest intel 64 architecture manual

x86 page translation



*32 bits aligned onto a 4–KByte boundary

x86 page directory entry

Page-Directory Entry (4-KByte Page Table)

31		12	11	9	8	7	6	5	4	3	2	1	0
	Page-Table Base Address		Ava	il	G	P S	0	A	P C D	P W T	U / S	R / W	Ρ
	Available for system programmer's use Global page (Ignored) Page size (0 indicates 4 KBytes) Reserved (set to 0) Accessed Cache disabled Write-through User/Supervisor Read/Write Present												

x86 page table entry

Page-Table Entry (4-KByte Page)

31		12	11	9	8	7	6	5	4	3	2	1	0
	Page Base Address		Avai	I	G	P A T	D	А	P C D	P W T	U / S	R / W	Ρ
	Available for system programmer's use Global Page — Page Table Attribute Index — Dirty — Accessed — Cache Disabled — Write –Through — User/Supervisor — Read/Write — Present —												

x86 hardware segmentation

- x86 architecture also supports segmentation
 - Segment register base + pointer val = linear address
 - Page translation happens on linear addresses
- Two levels of protection and translation check
 - Segmentation model has four privilege levels (CPL 0-3)
 - Paging only two, so 0–2 = kernel, 3 = user
- Why do you want both paging and segmentation?

x86 hardware segmentation

- x86 architecture also supports segmentation
 - Segment register base + pointer val = linear address
 - Page translation happens on linear addresses
- Two levels of protection and translation check
 - Segmentation model has four privilege levels (CPL 0-3)
 - Paging only two, so 0–2 = kernel, 3 = user
- Why do you want both paging and segmentation?
- Short answer: You don't just adds overhead
 - Most OSes use "flat mode" set base = 0, bounds = 0xffffffff in all segment registers, then forget about it
 - x86-64 architecture removes much segmentation support
- Long answer: Has some fringe/incidental uses
 - Keep pointer to thread-local storage w/o wasting normal register
 - VMware runs guest OS in CPL 1 to trap stack faults
 - OpenBSD used CS limit for $W{\wedge}X$ when no PTE NX bit

Making paging fast

• x86 PTs require 3 memory references per load/store

- Look up page table address in page directory
- Look up physical page number (PPN) in page table
- Actually access physical page corresponding to virtual address

• For speed, CPU caches recently used translations

- Called a translation lookaside buffer or TLB
- Typical: 64-2k entries, 4-way to fully associative, 95% hit rate
- Modern CPUs add second-level TLB with ${\sim}1{,}024{+}$ entries; often separate instruction and data TLBs
- Each TLB entry maps a VPN \rightarrow PPN + protection information

On each memory reference

- Check TLB, if entry present get physical address fast
- If not, walk page tables, insert in TLB for next time (Must evict some entry)

TLB details

- TLB operates at CPU pipeline speed \Longrightarrow small, fast
- Complication: what to do when switching address space?
 - Flush TLB on context switch (e.g., old x86)
 - Tag each entry with associated process's ID (e.g., MIPS)
- In general, OS must manually keep TLB valid
 - Changing page table in memory won't affect cached TLB entry
- E.g., on x86 must use *invlpg* instruction
 - Invalidates a page translation in TLB
 - Note: very expensive instruction (100-200 cycles)
 - Must execute after changing a possibly used page table entry
 - Otherwise, hardware will miss page table change

More Complex on a multiprocessor (TLB shootdown)

- Requires sending an interprocessor interrupt (IPI)
- Remote processor must execute invlpg instruction

x86 Paging Extensions

• PSE: Page size extensions

- Setting bit 7 in PDE makes a 4 MiB translation (no PT)

PAE Page address extensions

- Newer 64-bit PTE format allows 36+ bits of physical address
- Page tables, directories have only 512 entries
- Use 4-entry Page-Directory-Pointer Table to regain 2 lost bits
- PDE bit 7 allows 2 MiB translation

Long mode PAE (x86-64)

- In Long mode, pointers are 64-bits
- Extends PAE to map 48 bits of virtual address (next slide)
- Why are aren't all 64 bits of VA usable?

x86 long mode paging

Virtual Address

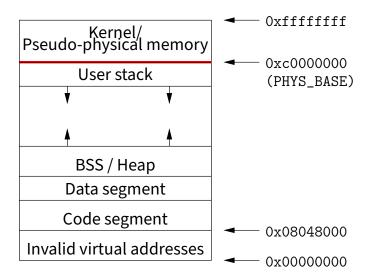
63 48 47 39 38 30 29 21 20 12 11 Page-Map Page Directory-Page Directory Page-Table Physical-Sign Extend Level-4 offset Pointer Offset Offset Offset Page Offset (PML4) 9 19 19 12 9 Page-Page-Map Page-4-Kbyte Directory Page Level-4 Directory Physical Pointer Table Table Table Table Page 5**2** PTE 52 PDPE 52 Physical PML4E 52 Address PDE 51 12 CR3 Page-Map L4 Base Addr

Where does the OS live?

In its own address space?

- Can't do this on most hardware (e.g., syscall instruction won't switch address spaces)
- Also would make it harder to parse syscall arguments passed as pointers
- So in the same address space as process
 - Use protection bits to prohibit user code from writing kernel
- Typically all kernel text, most data at same VA in every address space
 - On x86, must manually set up page tables for this
 - Usually just map kernel in contiguous virtual memory when boot loader puts kernel into contiguous physical memory
 - Some hardware puts physical memory (kernel-only) somewhere in virtual address space
 - Typically kernel goes in high memory; with signed numbers, can mean small negative addresses (small linker relocations)

Pintos memory layout



Very different MMU: MIPS

• Hardware checks TLB on application load/store

- References to addresses not in TLB trap to kernel
- Each TLB entry has the following fields: Virtual page, Pid, Page frame, NC, D, V, Global

Kernel itself unpaged

- All of physical memory contiguously mapped in high VM (hardwired in CPU, not just by convention as with Pintos)
- Kernel uses these pseudo-physical addresses
- User TLB fault hander very efficient
 - Two hardware registers reserved for it
 - utlb miss handler can itself fault—allow paged page tables
- OS is free to choose page table format!

DEC Alpha MMU

Firmware managed TLB

- Like MIPS, TLB misses handled by software
- Unlike MIPS, TLB miss routines ship with machine in ROM (but copied to main memory on boot—so can be overwritten)
- Firmware known as "PAL code" (privileged architecture library)

Hardware capabilities

- 8 KiB, 64 KiB, 512 KiB, 4 MiB pages all available
- TLB supports 128 instruction/128 data entries of any size

• Various other events vector directly to PAL code

- call_pal instruction, TLB miss/fault, FP disabled

• PAL code runs in special privileged processor mode

- Interrupts always disabled
- Have access to special instructions and registers

PAL code interface details

Examples of Digital Unix PALcode entry functions

- callsys/retsys make, return from system call
- swpctx change address spaces
- wrvptptr write virtual page table pointer
- tbi TBL invalidate

Some fields in PALcode page table entries

- GH 2-bit granularity hint $\rightarrow 2^N$ pages have same translation
- ASM address space match \rightarrow mapping applies in all processes

Example: Paging to disk

- gcc needs a new page of memory
- OS re-claims an idle page from emacs
- If page is *clean* (i.e., also stored on disk):
 - E.g., page of text from emacs binary on disk
 - Can always re-read same page from binary
 - So okay to discard contents now & give page to $_{\tt gcc}$
- If page is *dirty* (meaning memory is only copy)
 - Must write page to disk first before giving to ${\tt gcc}$

• Either way:

- Mark page invalid in emacs
- emacs will fault on next access to virtual page
- On fault, OS reads page data back from disk into new page, maps new page into emacs, resumes executing

Paging in day-to-day use

- Demand paging
- Growing the stack
- BSS page allocation
- Shared text
- Shared libraries
- Shared memory
- Copy-on-write (fork, mmap, etc.)
- Q: Which pages should have global bit set on x86?