# **Overview of previous and current lectures**

#### • Locks create serial code

- Serial code gets no speedup from multiprocessors

#### Test-and-set spinlock has additional disadvantages

- Lots of traffic over memory bus
- Not fair on NUMA machines

### Idea 1: Avoid spinlocks

- We saw lock-free algorithms last lecture
- Mentioned RCU last time, dive deeper today
- Idea 2: Design better spinlocks
  - Less memory traffic, better fairness
- Idea 3: Hardware turns coarse- into fine-grained locks!
  - While also reducing memory traffic for lock in common case



### 1 RCU

- 2 Improving spinlock performance
- 3 Kernel interface for sleeping locks
- 4 Deadlock
- 5 Transactions
- 6 Scalable interface design

# Read-copy update [McKenney]

### Some data is read way more often than written

- Routing tables consulted for each forwarded packet
- Data maps in system with 100+ disks (updated on disk failure)

### Optimize for the common case of reading without lock

- Have global variable: \_Atomic(routing\_table \*) rt;
- Use it with no lock

```
#define RELAXED(var) \
    atomic_load_explicit(&(var), memory_order_relaxed)
```

/\* ... \*/

route = lookup(RELAXED(rt), destination);

### Update by making copy, swapping pointer

/\* update mutex held here, serializing updates \*/
routing\_table \*newrt = copy\_routing\_table(rt);
update\_routing\_table(newrt);
atomic\_store\_explicit(&rt, newrt, memory\_order\_release);

## Is RCU really safe?

• Consider the use of global rt with no fences:

lookup(RELAXED(rt), route);

- Could a CPU read new pointer but then old contents of \*rt?
- Yes on alpha, No on all other existing architectures
- We are saved by *dependency ordering* in hardware
  - Instruction *B* depends on *A* if *B* uses result of *A*
  - Non-alpha CPUs won't re-order dependent instructions
  - If writer uses release fence, safe to load pointer then just use it
- This is the point of memory\_order\_consume
  - Should be equivalent to acquire barrier on alpha
  - But should compile to nothing (be free) on other machines
  - But hard to get semantics right (temporarily deprecated in C++)

## **Preemptible kernels**

- Recall kernel process context from lecture 1
  - When CPU in kernel mode but executing on behalf of a process (e.g., might be in system call or page fault handler)
  - As opposed to interrupt handlers or context switch code
- A preemptible kernel can preempt process context code
  - Take a CPU core away from kernel process context code between any two instructions
  - Give the same CPU core to kernel code for a different process

### Don't confuse with:

- Interrupt handlers can always preempt process context code
- Preemptive threads (always have for multicore)
- Process context code running concurrently on other CPU cores
- Sometimes want or need to disable preemption
  - Code that must not be migrated between CPUs (per-CPU structs)
  - Before acquiring spinlock (could improve performance)

# **Garbage collection**

### • When can you free memory of old routing table?

- When you are guaranteed no one is using it—how to determine?

### Definitions:

- *temporary variable* short-used (e.g., local) variable
- permanent variable long lived data (e.g., global rt pointer)
- quiescent state when all a thread's temporary variables dead
- *quiescent period* time during which every thread has been in quiescent state at least once

### Free old copy of updated data after quiescent period

- How to determine when quiescent period has gone by?
- E.g., keep count of syscalls/context switches on each CPU

### Restrictions:

- Can't hold a pointer across context switch or user mode (Never copy rt into another permanent variable)
- Must disable preemption while consuming RCU data structure





- 2 Improving spinlock performance
- 3 Kernel interface for sleeping locks
- 4 Deadlock
- 5 Transactions
- 6 Scalable interface design

# **Useful macros**

- Atomic compare and swap: CAS (mem, old, new)
  - If \*mem == old, then swap \*mem $\leftrightarrow$ new and return true, else false
  - On x86, can implement using locked <code>cmpxchg</code> instruction
  - In C11, use atomic\_compare\_exchange\_strong
     (note: C atomics version sets old = \*mem if \*mem != old)
- Atomic swap: XCHG (mem, new)
  - Atomically exchanges  $mem \leftrightarrow new$
  - Implement w. C11 atomic\_exchange, or xchg on x86
- Atomic fetch and add: FADD (mem, val)
  - Atomically sets \*mem += val and returns old value of \*mem
  - Implement w. C11 atomic\_fetch\_add, lock add on x86
- Atomic fetch and subtract: FSUB (mem, val)
- Note: atomics return previous value (like x++, not ++x)
- All behave like sequentially consistent fences
  - In C11, weaker \_explicit versions take a memory\_order argument

# **MCS lock**

- Idea 2: Build a better spinlock
- Lock designed by Mellor-Crummey and Scott
  - Goal: reduce bus traffic on cc machines, improve fairness
- Each CPU has a qnode structure in local memory

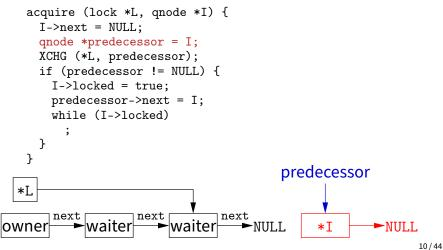
```
typedef struct qnode {
    _Atomic (struct qnode *) next;
    atomic_bool locked;
} qnode;
```

- Local can mean local memory in NUMA machine
- Or just its own cache line that gets cached in exclusive mode
- While waiting, spin on your local locked flag
- A lock is a qnode pointer: typedef \_Atomic (qnode \*) lock;
  - Construct list of CPUs holding or waiting for lock
  - lock itself points to tail of list list (or NULL when unlocked)

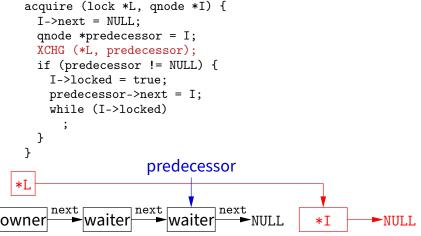
- If unlocked, L is NULL
- If locked, no waiters, L is owner's qnode
- If waiters, \*L is tail of waiter list:

```
acquire (lock *L, qnode *I) {
     I->next = NULL:
     qnode *predecessor = I;
     XCHG (*L, predecessor);
     if (predecessor != NULL) {
       I->locked = true;
       predecessor->next = I;
       while (I->locked)
         ,
     }
   }
  *L
       next
                    next
                                 next
             vaite
                          vaitei
owner
```

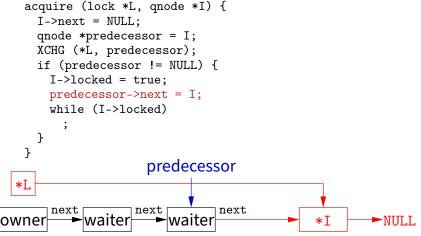
- If unlocked, L is NULL
- If locked, no waiters, L is owner's qnode
- If waiters, \*L is tail of waiter list:



- If unlocked, L is NULL
- If locked, no waiters, L is owner's qnode
- If waiters, \*L is tail of waiter list:



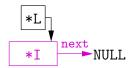
- If unlocked, L is NULL
- If locked, no waiters, L is owner's qnode
- If waiters, \*L is tail of waiter list:



### **MCS Release with CAS**

```
release (lock *L, qnode *I) {
  if (!I->next)
    if (CAS (*L, I, NULL))
    return;
  while (!I->next)
    ;
  I->next->locked = false;
}
```

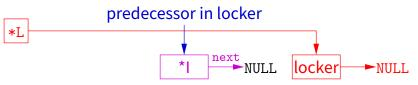
- If I->next NULL and \*L == I
  - No one else is waiting for lock, OK to set \*L = NULL



### **MCS Release with CAS**

```
release (lock *L, qnode *I) {
  if (!I->next)
    if (CAS (*L, I, NULL))
      return;
  while (!I->next)
    ;
  I->next->locked = false;
}
```

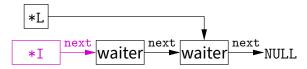
- If I->next NULL and \*L != I
  - Another thread is in the middle of acquire
  - Just wait for I->next to be non-NULL



### **MCS Release with CAS**

```
release (lock *L, qnode *I) {
  if (!I->next)
    if (CAS (*L, I, NULL))
      return;
  while (!I->next)
    ;
  I->next->locked = false;
}
```

- If I->next is non-NULL
  - I->next oldest waiter, wake up with I->next->locked = false



## MCS Release w/o CAS

- What to do if no atomic CAS (consensus number  $\infty$ ), but do have XCHG (consensus number 2)?
- Be optimistic—read \*L with two XCHGs:
  - 1. Atomically swap NULL into \*L
    - If old value of \*L was I, no waiters and we are done
  - 2. Atomically swap old \*L value back into \*L
    - If \*L unchanged, same effect as CAS
- Otherwise, we have to clean up the mess
  - Some "userper" attempted to acquire lock between 1 and 2
  - Because \*L was NULL, the userper succeeded (May be followed by zero or more waiters)
  - Graft old list of waiters on to end of new last waiter (Sacrifice small amount of fairness, but still safe)

### MCS Release w/o C&S code

```
release (lock *L, qnode *I) {
 if (I->next)
   I->next->locked = false;
 else {
   qnode *old_tail = NULL;
   XCHG (*L, old_tail);
   if (old_tail == I)
     return;
   /* old_tail != I? CAS would have failed, so undo XCHG */
   qnode *userper = old_tail;
   XCHG (*L, userper);
   while (I->next == NULL)
   if (userper) /* someone changed *L between 2 XCHGs */
     userper->next = I->next;
   else
     I->next->locked = false;
 }
```





- 2 Improving spinlock performance
- 3 Kernel interface for sleeping locks
- 4 Deadlock
- 5 Transactions
- 6 Scalable interface design

# Kernel support for sleeping locks

### Sleeping locks must interact with scheduler

- For processes or kernel threads, must go into kernel (expensive)
- Common case is you can acquire lock—how to optimize?
- Idea: never enter kernel for uncontested lock

```
struct lock {
  atomic_flag busy;
  _Atomic (thread *) waiters; /* wait-free stack/queue */
}:
void acquire (lock *lk) {
  while (atomic_flag_test_and_set (&lk->busy)) { /* 1 */
   atomic_push (&lk->waiters, self);
                                                  /* 2 */
   sleep ();
  }
}
void release (lock *lk) {
  atomic_flag_clear(&lk->busy);
  wakeup (atomic_pop (&lk->waiters));
}
```

## **Race condition**

#### • Unfortunately, previous slide not safe

- What happens if release called between lines 1 and 2?
- wakeup called on NULL, so acquire blocks
- futex abstraction solves the problem [Franke]
  - Ask kernel to sleep only if memory location hasn't changed
- void futex (int \*uaddr, FUTEX\_WAIT, int val...);
  - Go to sleep only if \*uaddr == val
  - Extra arguments allow timeouts, etc.
- void futex (int \*uaddr, FUTEX\_WAKE, int val...);
  - Wake up at most val threads sleeping on uaddr
- uaddr is translated down to offset in VM object
  - So works on memory mapped file at different virtual addresses in different processes

### **Futex example**

```
struct lock {
   atomic_flag busy;
};
void acquire (lock *lk) {
   while (atomic_flag_test_and_set (&lk->busy))
    futex(&lk->busy, FUTEX_WAIT, 1);
}
void release (lock *lk) {
   atomic_flag_clear (&lk->busy);
   futex(&lk->busy, FUTEX_WAKE, 1);
}
```

- What's suboptimal about this code?
- See [Drepper] for these examples and a good discussion

### **Futex example**

```
struct lock {
   atomic_flag busy;
};
void acquire (lock *lk) {
   while (atomic_flag_test_and_set (&lk->busy))
    futex(&lk->busy, FUTEX_WAIT, 1);
}
void release (lock *lk) {
   atomic_flag_clear (&lk->busy);
   futex(&lk->busy, FUTEX_WAKE, 1);
}
```

- What's suboptimal about this code?
  - release requires a system call (expensive) even with no contention
- See [Drepper] for these examples and a good discussion

### Futex example, second attempt

```
static_assert (ATOMIC_INT_LOCK_FREE >= 2);
```

```
struct lock {
 atomic_int busy;
};
void acquire (lock *lk) {
 int c:
 while ((c = FADD(&lk->busy, 1)))
                                              /* 1 */
   futex((int*) &lk->busy, FUTEX_WAIT, c+1); /* 2 */
}
void release (lock *lk) {
 if (FSUB(&lk->busy, 1) != 1) {
   lk \rightarrow busy = 0;
   futex((int*) &lk->busy, FUTEX_WAKE, 1);
 }
}
```

#### • Now what's wrong with this code?

### Futex example, second attempt

```
static_assert (ATOMIC_INT_LOCK_FREE >= 2);
```

```
struct lock {
 atomic_int busy;
};
void acquire (lock *lk) {
 int c:
 while ((c = FADD(&lk->busy, 1)))
                                              /* 1 */
   futex((int*) &lk->busy, FUTEX_WAIT, c+1); /* 2 */
}
void release (lock *lk) {
 if (FSUB(&lk->busy, 1) != 1) {
   lk \rightarrow busy = 0;
   futex((int*) &lk->busy, FUTEX_WAKE, 1);
 }
}
```

#### • Now what's wrong with this code?

- Two threads could interleave lines 1 and 2, never sleep
- Could even overflow the counter, violate mutual exclusion

### Futex example, third attempt

```
struct lock {
 // 0=unlocked, 1=locked no waiters, 2=locked+waiters
 atomic_int state;
};
void acquire (lock *lk) {
 int c = 1;
 if (!CAS (&lk->state, 0, c)) {
   XCHG (\&lk->state, c = 2);
   while (c != 0) {
     futex ((int *) &lk->state, FUTEX_WAIT, 2);
     XCHG (\&lk -> state, c = 2);
   }
 }
}
void release (lock *lk) {
 if (FSUB (&lk->state, 1) != 1) { // FSUB returns old value
   lk \rightarrow state = 0;
   futex ((int *) &lk->state, FUTEX_WAKE, 1);
  }
```





- 2 Improving spinlock performance
- 3 Kernel interface for sleeping locks
- 4 Deadlock
- 5 Transactions
- 6 Scalable interface design

## The deadlock problem

```
mutex_t m1, m2;
void p1 (void *ignored) {
 lock (m1):
 lock (m2);
 /* critical section */
 unlock (m2);
 unlock (m1):
}
void p2 (void *ignored) {
 lock (m2):
 lock (m1):
 /* critical section */
 unlock (m1):
 unlock (m2);
}
```

- This program can cease to make progress how?
- Can you have deadlock w/o mutexes?

## **More deadlocks**

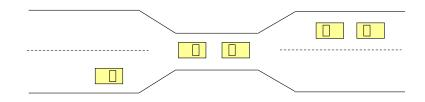
### Same problem with condition variables

- Suppose resource 1 managed by  $c_1$ , resource 2 by  $c_2$
- A has 1, waits on c2, B has 2, waits on c1

#### • Or have combined mutex/condition variable deadlock:

- lock (a); lock (b); while (!ready) wait (b, c); unlock (b); unlock (a);
- lock (a); lock (b); ready = true; signal (c); unlock (b); unlock (a);
- One lesson: Dangerous to hold locks when crossing abstraction barriers!
  - I.e., lock (a) then call function that uses condition variable

# **Deadlocks w/o computers**



• Real issue is *resources* & how required

### • E.g., bridge only allows traffic in one direction

- Each section of a bridge can be viewed as a resource.
- If a deadlock occurs, it can be resolved if one car backs up (preempt resources and rollback).
- Several cars may have to be backed up if a deadlock occurs.
- Starvation is possible.

## **Deadlock conditions**

### 1. Limited access (mutual exclusion):

- Resource can only be shared with finite users

### 2. No preemption:

- Once resource granted, cannot be taken away

### 3. Multiple independent requests (hold and wait):

 Don't ask all at once (wait for next resource while holding current one)

### 4. Circularity in graph of requests

- All of 1–4 necessary for deadlock to occur
- Two approaches to dealing with deadlock:
  - Pro-active: prevention
  - Reactive: detection + corrective action

# Prevent by eliminating one condition

#### 1. Limited access (mutual exclusion):

- Buy more resources, split into pieces, or virtualize to make "infinite" copies
- Threads: threads have copy of registers = no lock

#### 2. No preemption:

- Physical memory: virtualized with VM, can take physical page away and give to another process!

### 3. Multiple independent requests (hold and wait):

- Wait on all resources at once (must know in advance)

### 4. Circularity in graph of requests

- Single lock for entire system: (problems?)
- Partial ordering of resources (next)

## **Resource-allocation graph**

View system as graph

• Process:

- Processes and Resources are nodes
- Resource Requests and Assignments are edges

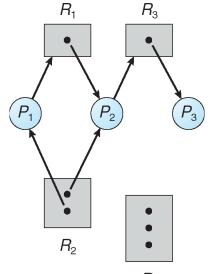
Ri

Ri

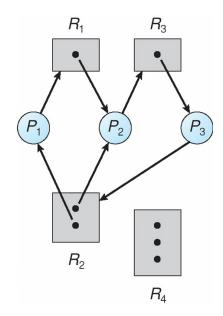
- Resource with 4 instances:
- $P_i$  requesting  $R_j: (P_i) \longrightarrow \square$

•  $P_i$  holding instance of  $R_j$ :  $P_i$ 

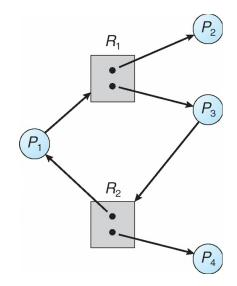
## Example resource allocation graph



## **Graph with deadlock**



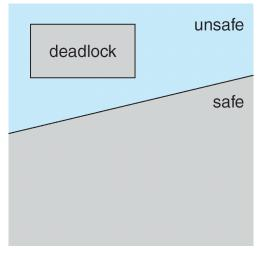
# Is this deadlock?



# **Cycles and deadlock**

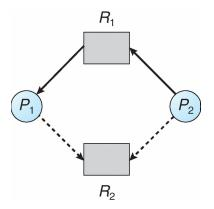
- If graph has no cycles  $\Longrightarrow$  no deadlock
- If graph contains a cycle
  - Definitely deadlock if only one instance per resource
  - Otherwise, maybe deadlock, maybe not
- Prevent deadlock with partial order on resources
  - E.g., always acquire mutex  $m_1$  before  $m_2$
  - Usually design locking discipline for application this way

### **Prevention**



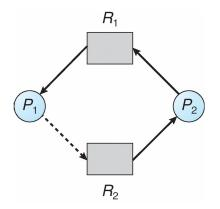
- Determine safe states based on possible resource allocation
- Conservatively prohibits non-deadlocked states

## **Claim edges**



- Dotted line is claim edge
  - Signifies process may request resource

### **Example: unsafe state**

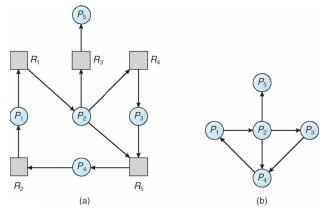


#### Note cycle in graph

- $P_1$  might request  $R_2$  before relinquishing  $R_1$
- Would cause deadlock

## **Detecting deadlock**

- Static approaches (hard)
- Dynamically, program grinds to a halt
  - Threads package can diagnose by keeping track of locks held:



Resource-Allocation Graph

Corresponding wait-for graph

# Fixing & debugging deadlocks

- Reboot system / restart application
- Examine hung process with debugger
- Threads package can deduce partial order
  - For each lock acquired, order with other locks held
  - If cycle occurs, abort with error
  - Detects potential deadlocks even if they do not occur
- Or use transactions...
  - Another paradigm for handling concurrency
  - Often provided by databases, but some OSes use them
  - Vino OS used transactions to abort after failures [Seltzer]





- 2 Improving spinlock performance
- 3 Kernel interface for sleeping locks
- 4 Deadlock
- 5 Transactions
- 6 Scalable interface design

## Transactions

#### • A transaction T is a collection of actions with

- *Atomicity* all or none of actions happen
- Consistency T leaves data in valid state
- *Isolation T*'s actions all appear to happen before or after every other transaction
- *Durability*<sup>1</sup> *T*'s effects will survive reboots
- Often hear mnemonic ACID to refer to above
- Transactions typically executed concurrently
  - But *isolation* means must *appear* not to
  - Must roll-back transactions that use others' state
  - Means you have to record all changes to undo them
- When deadlock detected just abort a transaction
  - Breaks the dependency cycle

<sup>&</sup>lt;sup>1</sup>Not applicable to topics in this lecture

### **Transactional memory**

- Some modern processors support transactional memory
- Transactional Synchronization Extensions (TSX) [intel1§16]
  - xbegin abort\_handler begins a transaction
  - xend commit a transaction
  - xabort \$code abort transaction with 8-bit code
  - Note: nested transactions okay (also xtest tests if in transaction)
- During transaction, processor tracks accessed memory
  - Keeps read-set and write-set of cache lines
  - Nothing gets written back to memory during transaction
  - Transaction aborts (at xend or earlier) if any conflicts
  - Otherwise, all dirty cache lines are "written" atomically (in practice switch to non-transactional M state of MESI)

## Using transactional memory

#### • Idea 3: Use to get "free" fine-grained locking on a hash table

- E.g., concurrent inserts that don't touch same buckets are okay
- Should read spinlock to make sure not taken (but not write) [Kim]
- Hardware will detect there was no conflict

#### • Can also use to poll for one of many asynchronous events

- Start transaction
- Fill cache with values to which you want to see changes
- Loop until a write causes your transaction to abort

#### Note: Transactions are never guaranteed to commit

- Might overflow cache, get false sharing, see weird processor issue
- Means abort path must always be able to perform transaction (e.g., you do need a lock on your hash table)

# Hardware lock elision (HLE)

#### • Idea: make it so spinlocks rarely need to spin

- Begin a transaction when you acquire lock
- Other CPUs won't see lock acquired, can also enter critical section
- Okay not to have mutual exclusion when no memory conflicts!
- On conflict, abort and restart without transaction, thereby visibly acquiring lock (and aborting other concurrent transactions)

#### Intel support:

- Use xacquire prefix before xchgl (used for test and set)
- Use xrelease prefix before movl that releases lock
- Prefixes chosen to be noops on older CPUs (binary compatibility)

#### • Hash table example:

- Use xacquire xchgl in table-wide test-and-set spinlock
- Works correctly on older CPUs (with coarse-grained lock)
- Allows safe concurrent accesses on newer CPUs!





- 2 Improving spinlock performance
- 3 Kernel interface for sleeping locks
- 4 Deadlock
- 5 Transactions
- 6 Scalable interface design

# Scalable interfaces

- Not all interfaces can scale
- How to tell which can and which can't?
- Scalable Commutativity Rule: "Whenever interface operations commute, they can be implemented in a way that scales" [Clements]

## Are fork(), execve() broadly commutative?

```
pid_t pid = fork();
if (!pid)
execlp("bash", "bash", NULL);
```

# Are fork(), execve() broadly commutative?

```
pid_t pid = fork();
if (!pid)
  execlp("bash", "bash", NULL);
```

- No, fork() doesn't commute with memory writes, many file descriptor operations, and all address space operations
  - E.g., close(fd); fork(); VS. fork(); close(fd);
- execve() often follows fork() and undoes most of fork()'s sub operations
- posix\_spawn(), which combines fork() and execve() into a
   single operation, is broadly commutative
  - But obviously more complex, less flexible
  - Maybe Microsoft will have the last laugh?

### Is open() broadly commutative?

```
int fd1 = open("foo", O_RDONLY);
int fd2 = open("bar", O_RDONLY);
```

## Is open() broadly commutative?

```
int fd1 = open("foo", O_RDONLY);
int fd2 = open("bar", O_RDONLY);
```

- Actually open() does not broadly commute!
- Does not commute with any system call (including itself) that creates a file descriptor
- Why? POSIX requires new descriptors to be assigned the lowest available integer
- If we fixed this, open() would commute, as long as it is not creating a file in the same directory as another operation